LED AREA LIGHT



MODEL: AL150WUCCTW SKU: 700057UCCTW

LED AREA LIGHT

ELAKEVIEW ENTERPRISE LTD.

PRODUCT DESCRIPTION

The Elakeview Nebula LED Area Light developed with rugged,

Die-Cast aluminum housing, built in 6KV/10KV surge of energy over HID and 50 protector, class 2 driver. It has universal power input from AC120-347V, field CCT/wattage selectable feature, gauge cold-rolled steel body integrated receptacle for photocell/motion sensor that satisfies all high quality required exterior lighting projects.



HIGHLIGHTS

- AC120-347V
- 6KV/10KV surge protector, Class 2
 - driver w/overtemperature protection
- Color temperature Selectable: 3500/4100/5000K
- Wattage Selectable: 100/120/150W
- 0-10V Continuous dimming

- **Pressure Relief Respirator**
- Various mounting options
- L70 70,000 Hours
- 10 Year warranty
- DLC 5.1 P, IP65 rated, cETL
 - Listed

W/receptacle f/Photocell/motion sensor

















APPLICATIONS

Designed for commercial and industrial exterior

light applications.

| w/receptation/ instruction sensor | | | | | | | | | |
|-----------------------------------|--|-----|------------------|--------------|------------------|---------------------|-----------------|--------|--------------|
| ORDERING INFOMATION | | | | | | | | | |
| ORDER SKU | DLC MODEL# | CRI | INPUT VOLTAGE | POWER | EFFICACY | DELIVERED LUMENS | сст | FINISH | SIZE |
| 700056UCCTW | AL100WUCCTW | >70 | AC120-347V | 60/80/100W | 140/160/150 LM/W | 9000/12000/15000LM | 3500/4100/5000K | BRONZE | 330*592*64mm |
| 700057UCCTW | AL150WUCCTW | >70 | AC120-347V | 100/120/150W | 140/160/150 LM/W | 15000/18000/22500LM | 3500/4100/5000K | BRONZE | 330*592*64mm |
| 700057UCCTW-WHITE | AL150WUCCTW | >70 | AC120-347V | 100/120/150W | 140/160/150 LM/W | 15000/18000/22500LM | 3500/4100/5000K | WHITE | 330*592*64mm |
| 700015UCCTW | AL200WUCCTW | >70 | AC120-347V | 150/200/240W | 140/160/150 LM/W | 22500/30000/36000LM | 3500/4100/5000K | BLACK | 330*592*64mm |
| 700058UCCTW | AL300WUCCTW | >70 | AC120-347V | 300/420W | 140/160/150 LM/W | 45000/63000LM | 3500/4100/5000K | BLACK | 632*755*60mm |
| 7000059AL | U Bracket for 700015UCCTW, 700056UCCTW, 700059UCCTW, 700058UCCTW | | | | | | | | |
| 700060SU | Slip fitter for SKU 700056UCCTW, 700057UCCTW, 700015UCCTW, 700058UCCTW | | | | | | | | |
| 700060U3IN1 | 3 in 1 universal slip fitter/arm mount for round & flat pole, f/ SKU: 700056UCCTW, 700057UCCTW, 700015UCCTW, 700058UCCTW | | | | | | | | |
| 700060U3IN1-WHITE | 3 in 1 universal slip fitter/arm mount for round & flat pole, white finish, f/ SKU: 700057UCCTW-WHITE, | | | | | | | | |
| 700061SU | Adjustable horizontal arm for SKU 700056UCCTW, 700057UCCTW, 700015UCCTW, 700058UCCTW | | | | | | | | |
| Photocell-ANT54TPC | Photocell for area light, DC12-24V, 25mA, Max 0,4W, -40C to+70C: for SKU 700056UCCTW, 700057UCCTW(white), 700015UCCTW, 700058UCCTW. MF code: ANT-5-4T-PC | | | | | | | | |

LED AREA LIGHT



Photometric Report: ETLB2 2 BWM

LED AREA LIGHT

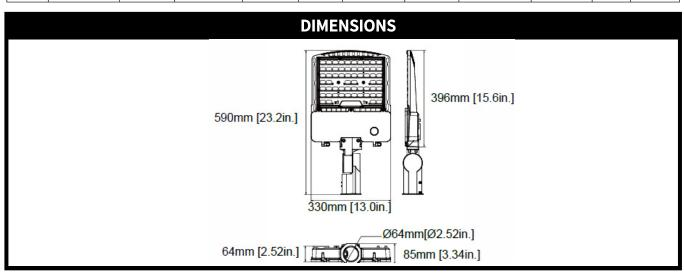
ELAKEVIEW ENTERPRISE LTD.

PRODUCT FEATURE

- AC120-347V
- 6KV/10KV surge protector, Class2 driver w/overtemperature protection
- Wattage selectable: 100/120/150W
- Color temperature Selectable: 3500/4100/5000K
- Efficacy 140/160/150 LM/W
- CRI > 70
- 0 10V Continuous dimming.
- Operating temperature: -40° C to 40° C

- Pressure Relief Respirator
- Quick release access cover
- W/receptacle f/Photocell/motion sensor
- Various mounting options ETLB7-2 2 BWM 105 FL 840 3
- Aluminum die-cast housing with heat sink
- Easy to install and operate
- DLC 5.1 P, IP65 rated, cETL Listed
- 10 years warranty, 70,000 hrs Lifespan

| PRODUCT SPECIFICATIONS | | | | | | | | | | | |
|------------------------|-------------------------------|-------------------------|-------------------------------|---------------|-----|------------|---------------|---------------------|-----------------|------|--------|
| WATTS | DELIVERED LUMENS | COLOR TEMP | EFFICACY | BEAM ANGLE | CRI | VOLTAGE | POWER FREQ | POWER EFFICIENCY | POWER FACTOR | THD | COLOR |
| 100W 120W 150W | 15000LM 18000LM 22500LM | 3500K 4100K 5000K | 140LM/W 160LM/W 150LM/W | ТЗ | >70 | AC120-347V | 60HZ | 99% | ≥90% | ≤20% | BRONZE |



| , | | | | | MOUNTING OPTIONS | | | | |
|-----------------|----------|-------------|----------|---------------------------|------------------|--|-------------|--|--|
| (60 | | | | | | | | | |
| Parts U Bracket | | Slip Fitter | | Adjustable Horizontal Arm | | 3 in1 universal slip fitter/arm mount for round & flat pole | | | |
| SKU | 700059AL | SKU | 700060HG | SKU | 700061HG | SKU | 700060U3IN1 | | |

| OPTIONAL ACCESSORIES | | | | | |
|----------------------|-----------------------|--------------------|--|--|--|
| ••••• | | - | | | |
| Remote Control | Dimming Motion Sensor | Photocell | | | |
| RC-100 | HBUMCSENSOR-DC12V | Photocell-ANT54TPC | | | |

REV 1

LED AREA LIGHT

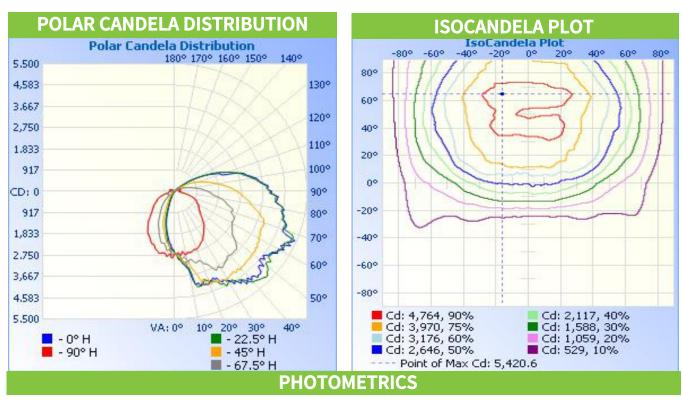


40 3 AU1 F1 A3 B3 SN EMN

Page1 of 9

LED AREA LIGHT

ELAKEVIEW ENTERPRISE LTD.



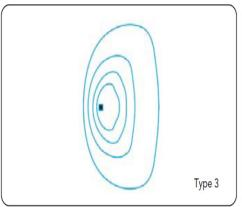
Mester offers a complete set of optical systems to meet every site lighting requirement. These systems provide remarkable flexibility in precisely matching light distribution patterns to specific site requirements.

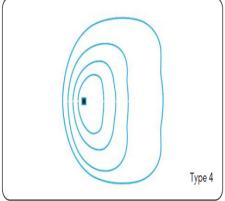
Type 3 optics produce an asymmetrical pattern that directs the majority of the light forward and equally on both sides of the luminaire. In a back-to-back configuration, it creates a rectangular pattern which can extend pole spacings.

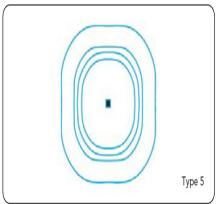
Type 4 is suitable for applications where light is primarily required forward with minimal backlight.

Typical installations include perimeter poles.

Type 5 optics produce a symmetrical square distribution pattern that distributes light equally on all sides of the luminaire. Type 5 luminaires is universal for most area lighting applications







REV 1